In the "Int'l Court" of Quantu	m Mind 2003
(at the first concurrent sessi	
In Re:	
SPIN-MEDIATE	ED \
CONSCIOUSNESS TI	HEORY
Huping Hu and Maoxin Wu	
- "Petitioners" -	

© Biophysics Consulting Group http://www.QuantumBrain.org

Sub-caption of the "Case"

Biology

Possible Roles of Neural Membrane and Protein Nuclear Spin Ensembles and Unpaired Electronic Spins of Rapidly Diffusing O₂ and Other Molecules in Consciousness and Memory.

Physics

Spin is the seat of consciousness and the linchpin between mind and the brain, that is, spin is the "mind-pixel."

Outline of the Presentation

Present the physics

• Describe the model

Make predictions

Offer evidence

Give summation

The "Constitution"

Consciousness exists (not an illusion).

• Consciousness is quantum mechanical.

• The "process" generating quantum effects also generates consciousness.

Spin is the Process Generating Quantum Effects

- Spin is embedded in the microscopic structure of spacetime and is likely the cause of spacetime itself (Dirac equation, spin network [Penrose] & spin foam [e.g., Smolin]).
- In the Bohmian picture, the "internal motion" associated with spin is recently shown to be responsible for the quantum potential (Recami & Salesi [1998], *Phys. Rev.* A, **57**, p. 98; Esposito [1999], *Found. Phys. Lett.*, **12**, p. 165; Bogan, quant-ph/0212110).
- In the Hestenes picture, the zitterbewegung associated with spin is said to be responsible for all the quantum effects of the relativistic electron (see, Hestenes [1983], *Found. Phys.*, **15**, p. 63).
- Some authors also expressed the view that electron is Compton wavelength vortex and the wave function is about "quantum vorticity" (e.g., Sidharth, physics/0203079; Kiehn, http://www22.pair.com/csdc/pdf/bohmplus.pdf).

Spin Is the "Mind-Pixel"

- Consciousness is intrinsically connected to quantum mechanical spin, that is, spin is the seat of consciousness (Hu & Wu, quant-ph/0208068).
- Spin is a self-referential process which drives spacetime dynamics and underlies quantum mechanics (Hu & Wu, Cogprints: ID2827).
- The probabilistic structure of quantum mechanics is due to the self-referential collapse of spin state (Hu & Wu, Cogprints: ID2827).
- Said collapse is contextual, noncomputable, nonlocal and irreversible (See Penrose's books; Hu & Wu, Cogprints: ID2827).

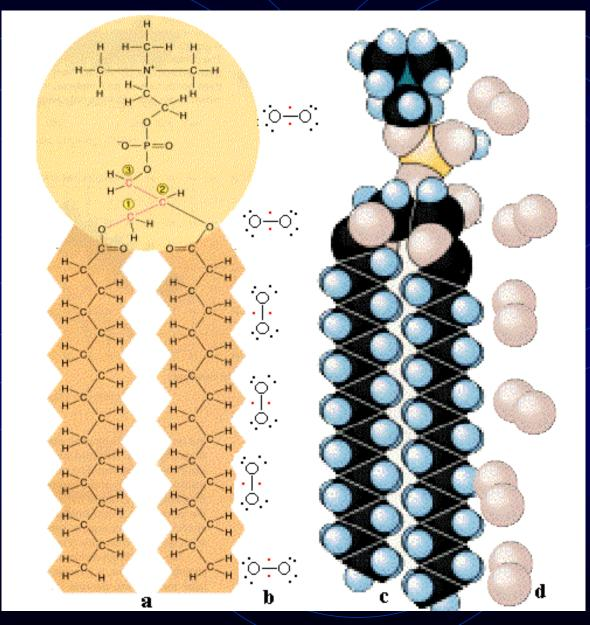
The Model: General Considerations

- The most abundant unpaired spins in the brain are the proton nuclear spins of all the molecules and electronic spins carried by O_2 .
- Neural membranes are the matrices of most vital brain functions and phospholipids/proteins are saturated with proton nuclear spins.
- O₂ play crucial roles in brain functions and is hypothesized by us to be involved in the mechanism of anesthetic action (Hu & Wu [2002], *Medical Hypotheses*, **57**, p. 619).

The Model: Neural Substrates

- Unpaired nuclear spins in neural membranes and possibly proteins are the mind-pixels since atomic nuclei are almost immobile and shielded from much of the noise in the "warm and wet" brain.
- Unpaired electronic spins of rapidly diffusing O₂, NO etc are the spin beam for pixel-activation since they are very mobile, can generate strong fluctuating E.M. fields *via* their large magnetic dipoles associated with their spins, and strongly couple to unpaired nuclear spins.
- Spin chemistry is the bridge to classical neural activities since biochemical reactions mediated by free radicals are very sensitive to small changes of magnetic energies.

Phospholipid with Diffusing O₂



Quantum Effects

- Activations of neural nuclear spin states through strong interactions with unpaired electrons of rapidly diffusing O₂, NO etc.
- Entanglement of various neural nuclear spin states through intraand intermolecular spin-spin interactions.
- Decoherence, and survivals of the "fittest" entangled spin states in decoherence-free subspaces or through Zeno Effects.
- Collapse of fittest entangled spin states through spacetime dynamics driven by self-referential spin processes.

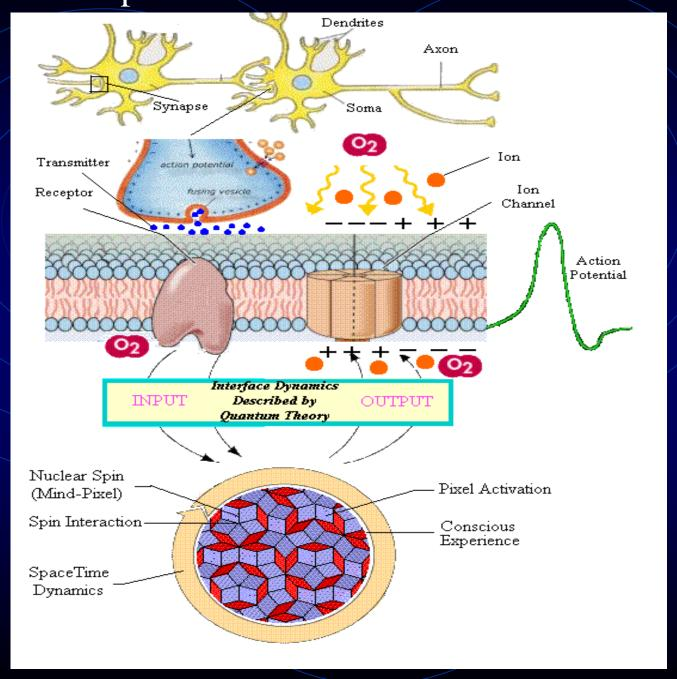
Evidence for Brain Nuclear Spin Quantum Effects

- Proton nuclear spins in nematic liquid crystal can achieve long-lived intra-molecular quantum coherence with entanglement in room temperature for information storage (Khitrin et al, quant-ph/0202035, 0205040 & 0208136).
- Long-ranged (>10 microns) intermolecular multiple-quantum coherence in NMR spectroscopy was discovered about a decade ago (Warren, et al [1993], *Science*, **262**, p. 2005).
- Long-lived (>.05 milliseconds) entanglement of two macroscopic spin ensembles in room temperature has been achieved recently (Julsgaard et al [2001], *Nature*, **413**, p. 400).
- NMR quantum computation in room temperature is reality (See Nielsen & Chuang [2000], Quantum Computation and Quantum Information. Cambridge Universal Press).

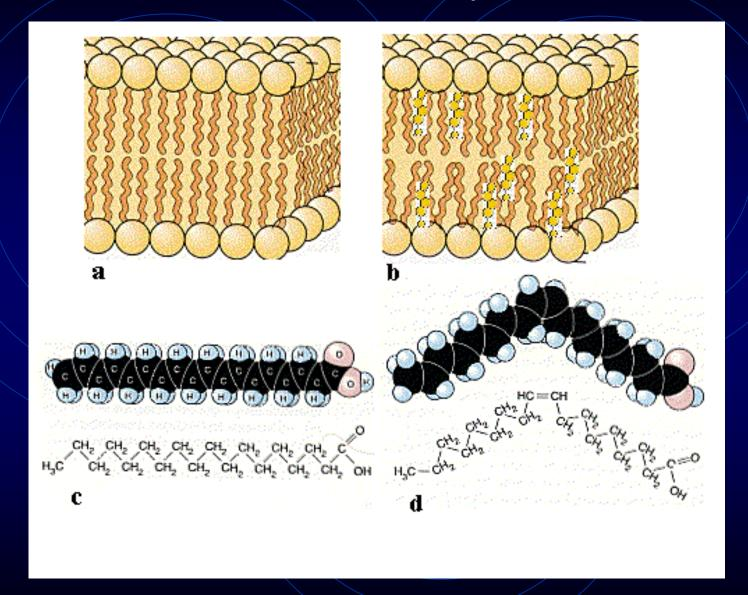
"Consciousness Explained"

- Nuclear spin ensembles in neural membranes/proteins ("NSE") are activated through strong interactions with unpaired electronic spins of rapidly diffusing O₂ etc that extract information from their diffusing pathways in the brain.
- NSE process said information such that conscious experiences emerge from the collapses of NSE entangled quantum states through spacetime dynamics driven by self-referential spin processes.
- In turn, NSE has effects through spin chemistry on the classical neural activities thus influencing the classical neural networks of the brain.

Spin-Mediated Consciousness



Associative Memory Model



Predictions

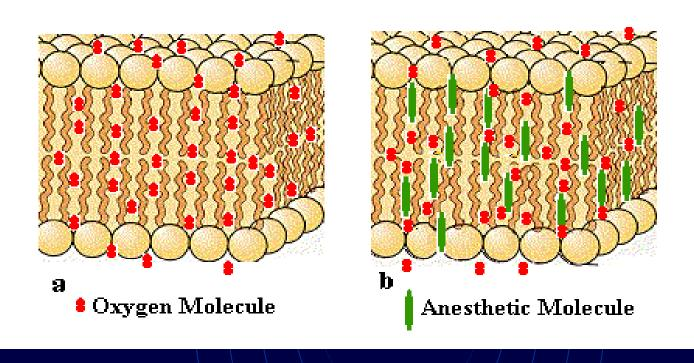
• Replacement of hydrogen with deuterium will block consciousness.

• Interference with the dynamics of neural nuclear spin ensemble will affect consciousness.

• Perturbation of membrane structures and dynamics will affect consciousness.

• Perturbation/blockage of oxygen pathways in the membrane will affect/block consciousness.

Mechanism of Anesthetic Action



Supporting Evidence for the Model

- Transcranial magnetic stimulations affect awareness and consciousness functions (see Chicurei [2002], *Nature*, 417, p. 114 [news feature]) which can be explained as the stimulations interfering with neural nuclear spin dynamics.
- General anesthetics cause unconsciousness which can be explained as said anesthetics perturbing O₂ pathways and neural membrane structures and dynamics (Hu & Wu [2002], *Medical Hypotheses*, 57, p. 619).
- Temporary hypoxia causes unconsciousness which can explained as deprivation of O₂ spin beam functions.
- D₂O has various neurological effects (see Kushner et al [1999], *Can. J. Physiol. Pharmacol.*, 77, p. 79) some of which may be explained as brain losing mind-pixels.

Summation

- Physics: Spin is the seat of consciousness and the linchpin between mind and the brain. Biology: Unpaired neural membrane/protein nuclear spins are the mind-pixels and unpaired electron spins of O₂ and other molecules are the pixel-activating spin beam.
- If speculation, theory and accepted theory is the order of progress, our proposal is a qualitative theory.
- If no evidence, some evidence, "preponderance" and "beyond reasonable doubt" is the order of proof, our proposal is at the stage of having some evidence.